



Director's Update Brief

Tuesday

02 JUN 2009 1100 EDT Day 45

The Week of IPRs





- Other Public Health Events
 - Influenza H5N1 Humans in Egypt (New): One confirmed human case on 1 June 2009, 77th confirmed case in Egypt with 27 deaths (CFP=35%)

(GDD Ops Center Daily Report 1 June 2009)

- Severe Weather
 - California, Oregon (2 June 09): Severe rain and thunderstorm activity from Northern CA and OR to the Great Basin.

(FEMA Sitrep 2 June 2009)

- NOAA forecasting *near-normal* hurricane season likely this year (NOAA FHC)
- FEMA Joint Field Office: 20 Field Offices are supporting 30 Major Disaster Declarations and 9 Emergency Declarations (FEMA HQ)



Key Events Novel Influenza A (H1N1) 02 JUN 2009



- Novel Influenza A (H1N1) Declarations
 - WHO: Pandemic Phase 5 (29 Apr 1600 EDT)
 - USG: Public Health Emergency declared (26 Apr 2009)
 - HHS: Downgraded to Phase 1 Awareness (9 May 2009)
- US Cases: As of 02 JUN 2009 0100 EDT (all states reporting cases)

| | | Cases | Hosp | Deaths |
|-------------------------------------|--|--------|------|--------|
| US TOTAL Cases INCL DC | | 10,673 | 716 | 17 |
| US TOTAL States Affected INCL DC | | 51 | 39 | 7 |
| US Territories | | | | |
| PR | | 6 | | |

- International Cases: 17,410 confirmed cases in 62 countries
 - 14 new countries with confirmed cases:

Europe: Czech Republic, Cyprus, Estonia, Hungary, Romania, Slovakia *Americas:* Bahamas, Bolivia, Dominican Republic, Jamaica, Paraguay, Uruguay, Venezuela

- Asia: Vietnam
- Deployments: 11 deployed

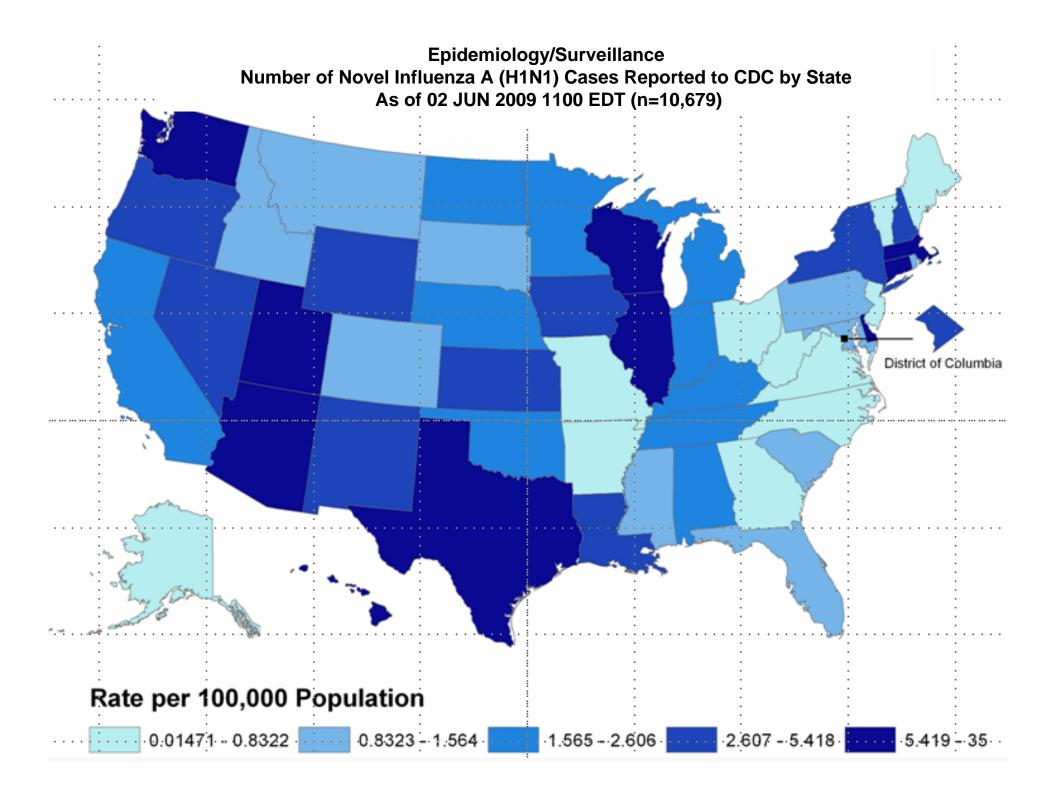


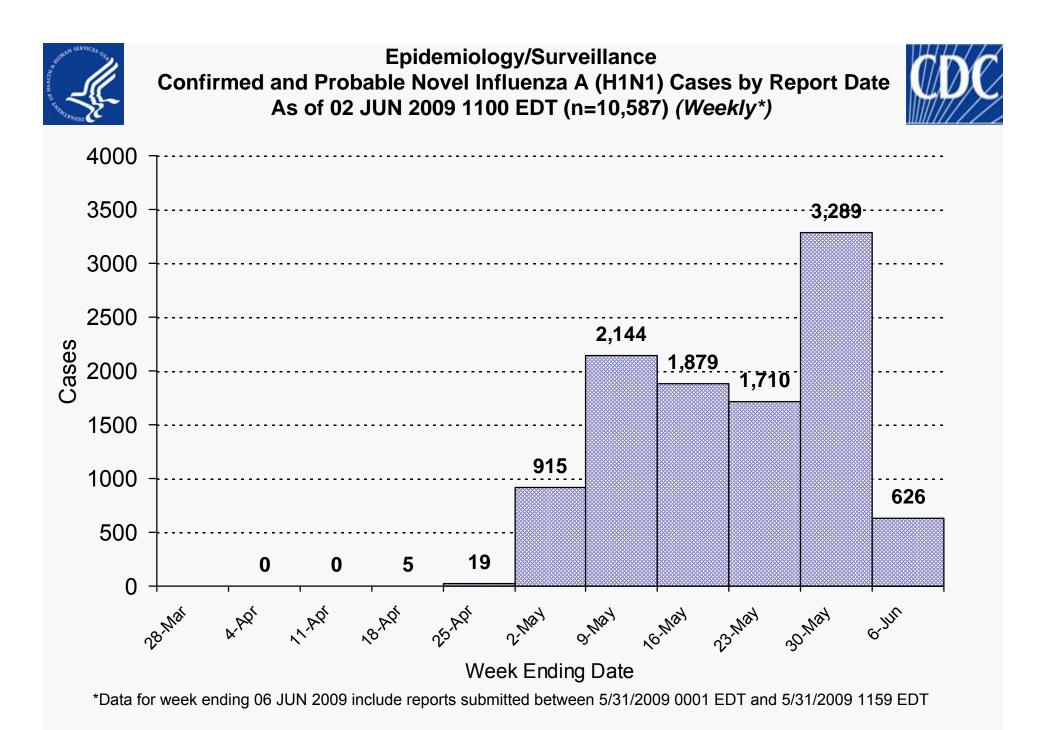
Epidemiology/Surveillance Descriptive Statistics of Novel Influenza A (H1N1) Cases Reported to CDC

by States-As of 02 JUN 2009 1100 EDT (n=10,679)



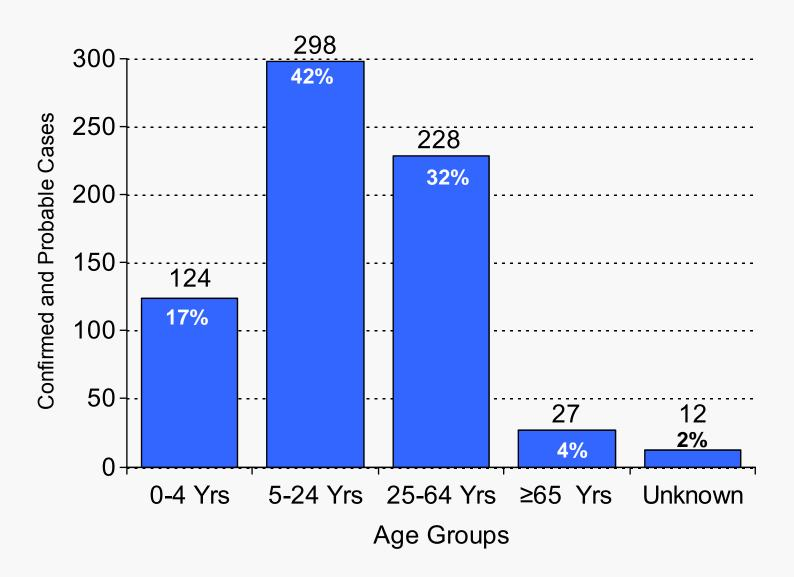
- Gender: 51% male, 49% female*
- Secondary attack rate in household contacts:
 - ARI—19%
 - ILI—12%
- Generation time:
 - ARI—2.0-3.1 days
 - ILI-2.4-3.1 days
- Hospitalizations: 716 (6.7%)
- Deaths: 17 (0.16%) in 7 states:





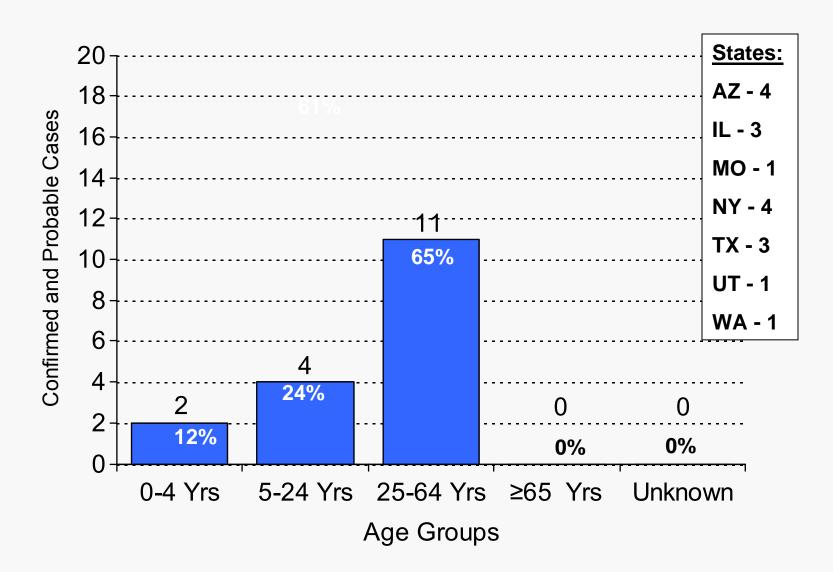


Epidemiology/Surveillance Confirmed and Probable Novel Influenza A (H1N1) Hospitalizations by Age Data reported as of 02 JUN 2009 1100 EDT (n=716)





Confirmed and Probable Novel Influenza A (H1N1) Deaths by Age Data Reported as of 02 JUN 2009 1100 EDT (n=17)

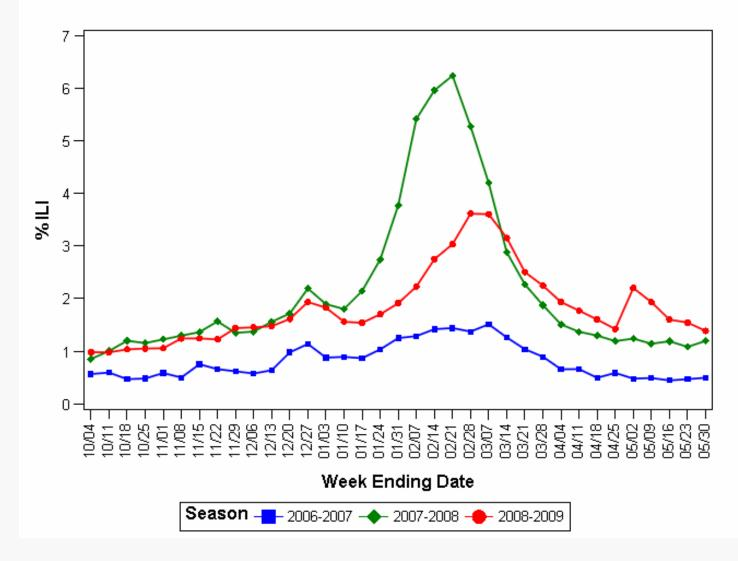




Epidemiology/Surveillance Percentage of Visits for ILI by Final Diagnosis Reported by BioSense Emergency Departments 10/07/2006 to 05/30/2009: U.S.





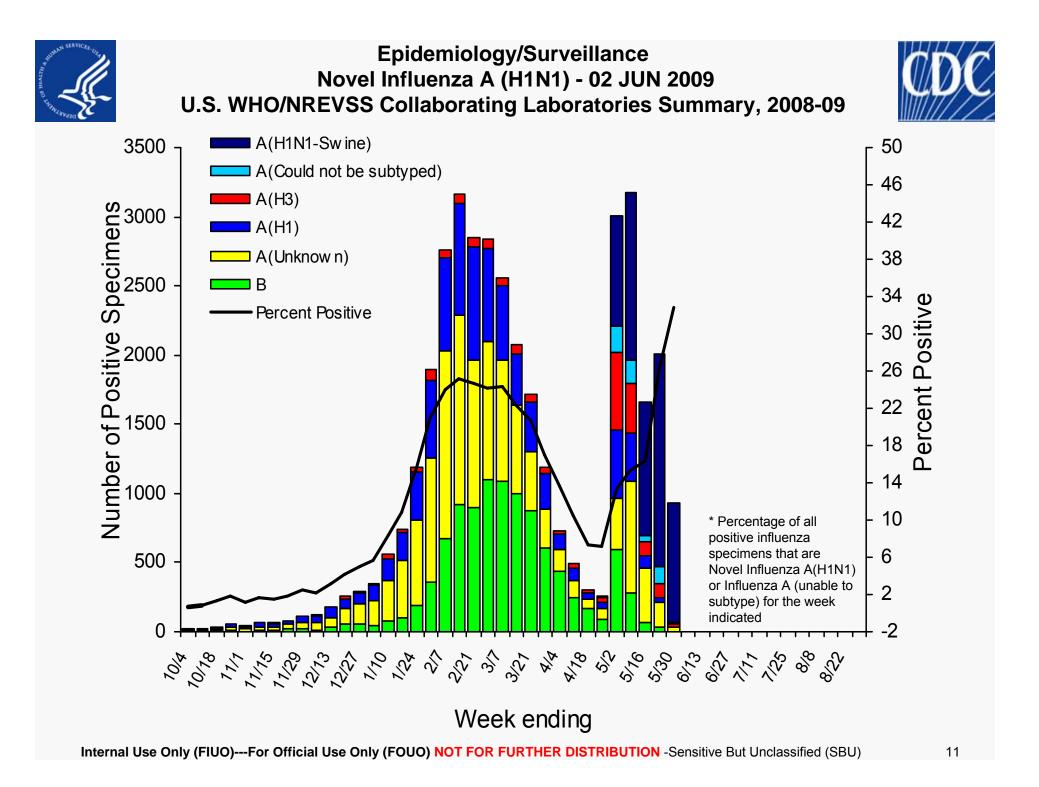


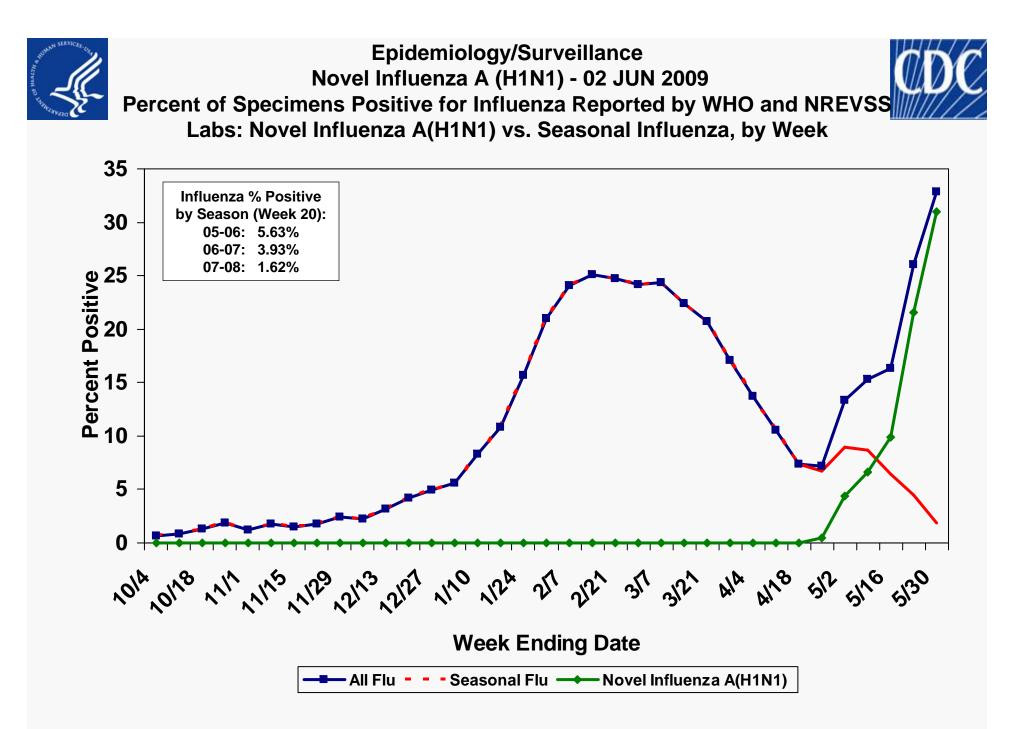


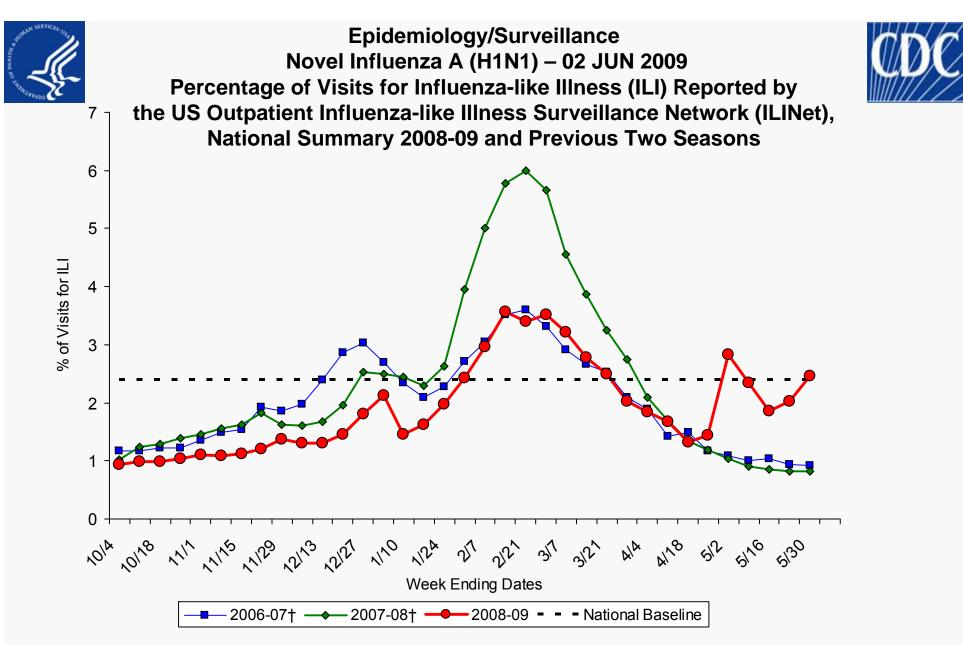
Epidemiology/Surveillance Novel Influenza A (H1N1) - 02 JUN 2009 Surveillance Systems



- WHO/NREVSS Collaborating Laboratories
 - Seasonal influenza A (H1), A (H3), and B viruses co-circulated with novel influenza A (H1N1) viruses
- ILINet (week ending 30 May)
 - % of ILI outpatient visits \uparrow the national baseline
 - Overall, the percentage of outpatient visits for ILI is increasing
- 122 Cities Mortality Reporting System (graph)
 - % pneumonia and influenza deaths remains within expected
 - % deaths due to pneumonia and influenza is remains stable
- Geographic Spread of Influenza as Assessed by State and Territorial Epidemiologists – state reporting:
 - Widespread: 4 states
 Regional: 11 states
 - Local: 13 states + DC Sporadic: 21 states None: 1 state








NOTE: Week ending dates vary by influenza season

*Preliminary ILI data for week 21, as of June 1, 2009 (n=367 weekly ILI reports received from 41 states)

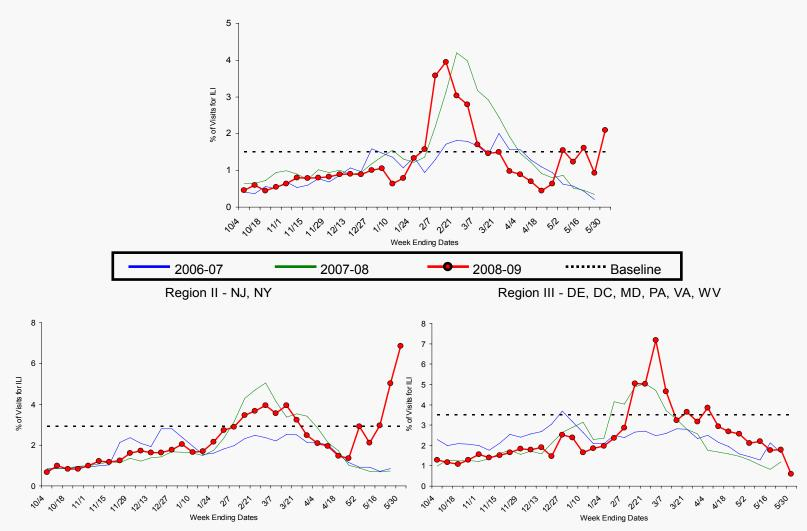
† There was no week 53 during the 2006-07 and 2007-08 seasons, therefore the week 53 data point for those seasons is an average of weeks 52 and 1.

Internal Use Only (FIUO)---For Official Use Only (FOUO) NOT FOR FURTHER DISTRIBUTION -Sensitive But Unclassified (SBU)



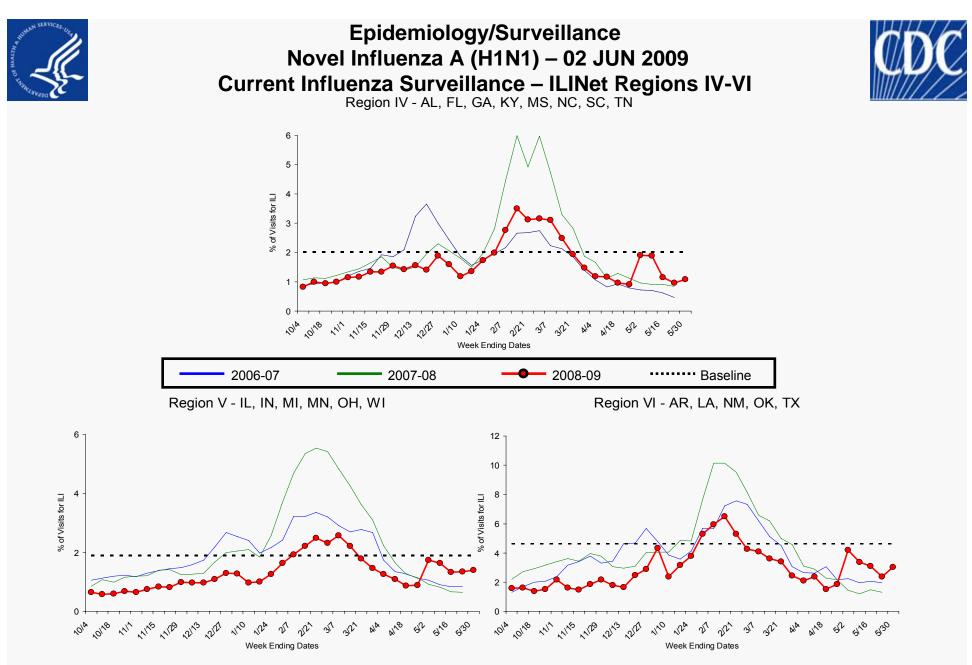


Region I - CT, ME, MA, NH, RI, VT



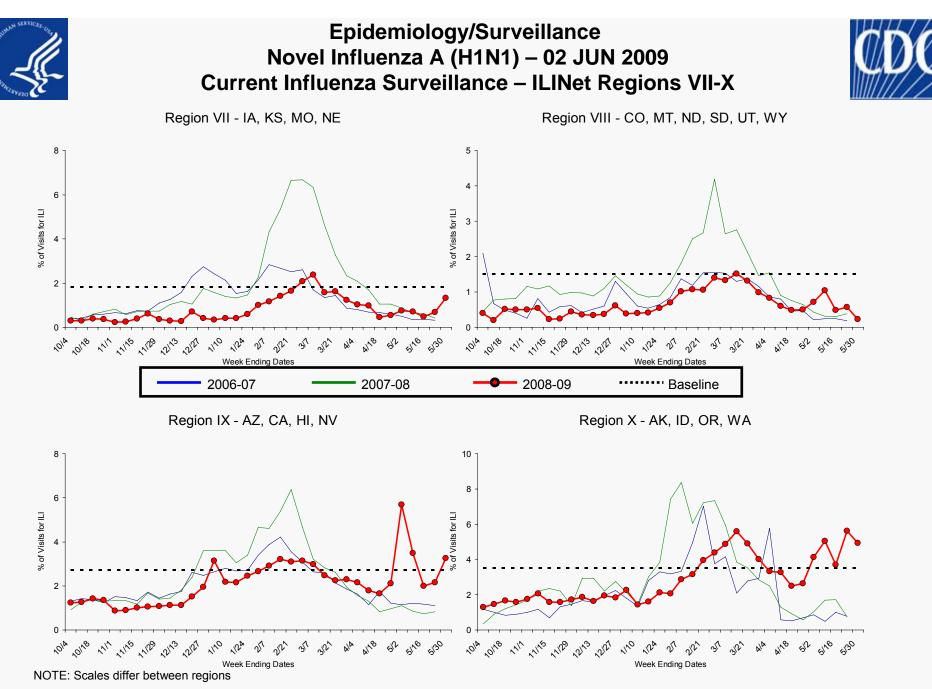
NOTE: Scales differ between regions

NOTE: There was no week 53 during the 2006-07 and 2007-08 seasons, therefore the week 53 data point for those seasons is an average of weeks 52 and 1.

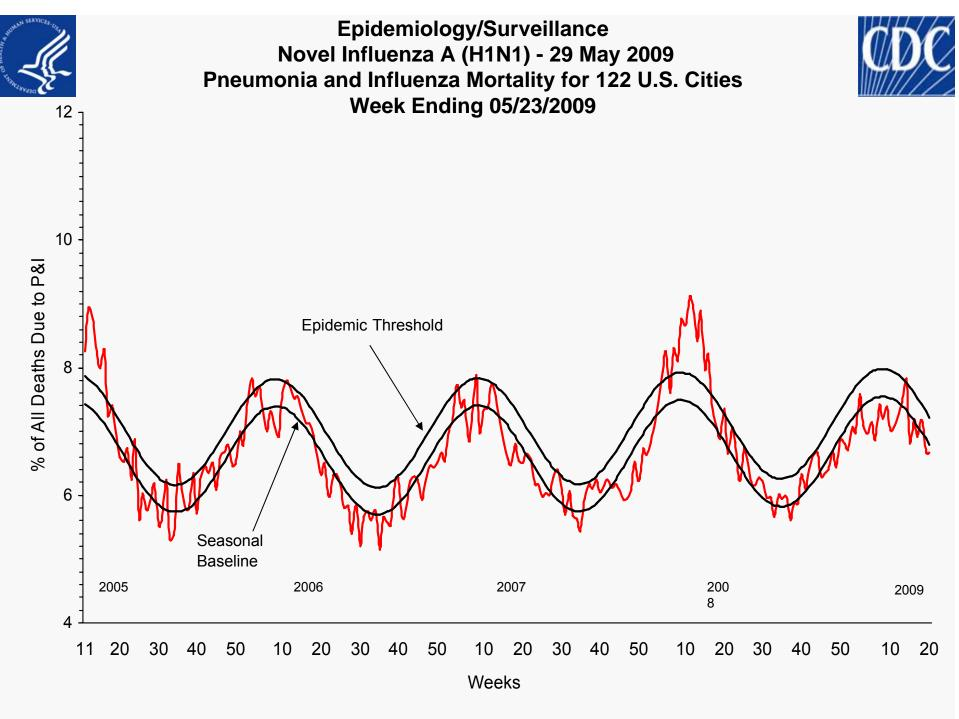


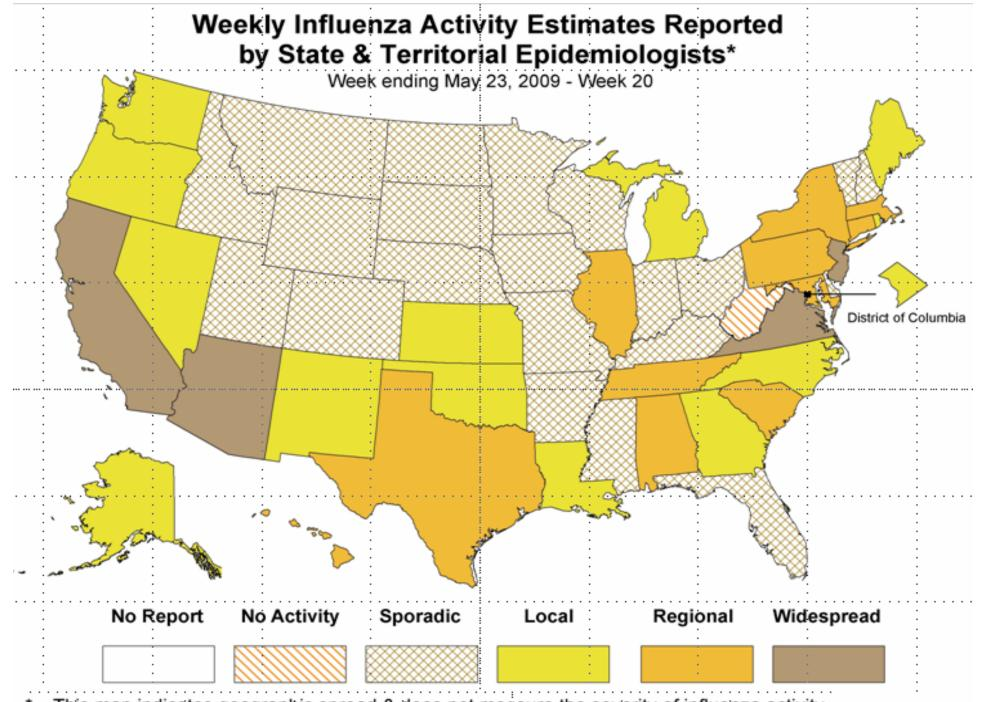
NOTE: Scales differ between regions

NOTE: There was no week 53 during the 2006-07 and 2007-08 seasons, therefore the week 53 data point for those seasons is an average of weeks 52 and 1.



NOTE: There was no week 53 during the 2006-07 and 2007-08 seasons, therefore the week 53 data point for those seasons is an average of weeks 52 and 1.





This map indicates geographic spread & does not measure the severity of influenza activity



International Novel Influenza A (H1N1) 02 JUN 2009



- WHO global case count: 17,410 confirmed cases in 62 countries*
 - 14 new countries with confirmed cases in last 4 days:

Europe: Czech Republic, Cyprus, Estonia, Hungary, Romania, Slovakia

Americas: Bahamas, Bolivia, Dominican Republic, Jamaica, Paraguay, Uruguay, Venezuela

Asia: Vietnam

- Countries with highest confirmed case counts:
 - Mexico: 5029 confirmed cases and 97 deaths (†488 in last 4 days)
 - No change in trend in Mexico has been observed
 - Canada: 1336 (¹⁴¹⁵ in last 4 days)
- Countries with recent jumps in confirmed case count:
 - Australia: 297 (†258 in last 4 days)
 - Chile: 250 (164 in last 4 days)
 - Argentina: 100 (†81 in last 4 days)
 - UK: 229 (†92 in last 4 days)
 - **China**: 52 (↑30 in last 4 days)

*Note: WHO case counts are current as of 06/01/09, 6:00 pm EDT



Vaccine Novel Influenza A (H1N1) - 02 JUN 2009



- NVAC H1N1 vaccine session topics (6/2/2009)
 - Epidemiology/Response
 - Vaccine Development
 - Vaccine Planning Assumptions
 - Vaccine Safety
 - State and Local Response Role
 - Role of Federal Advisory Committees
- Manufacturer calls this week to discussions distribution options and capabilities



Division of Global Migration and Quarantine Novel Influenza A (H1N1) - 02 JUN 2009 Community Mitigation and Ports of Entry



Community Mitigation

- NPI Effectiveness research meeting held on June 1
- DOE visit to CDC this week regarding school dismissal
- NPI Co-Op proposals are being reviewed for funding recommendations
- Guidance documents for summer camp and child care in progress
- Domestic EPI-AIDS (Dallas/Ft Worth, Pennsylvania, Houston, Delaware, and Chicago) in progress
- NPI Surveillance plan under development, briefing forthcoming

Ports of Entry

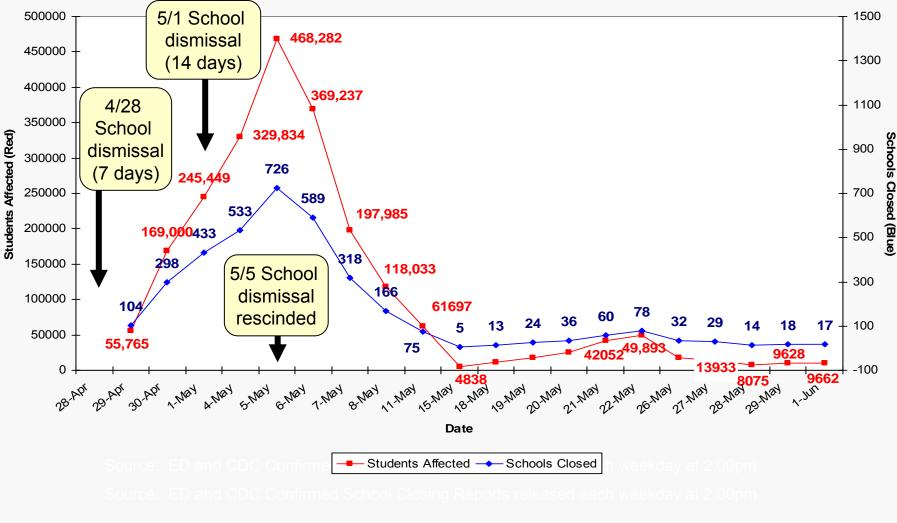
- Quarantine Station staff displaying posters
- 10 new cases of respiratory illness reported among travelers (May 29-June 1)
 - 8 ILI and 2 ARI cases
- Total cases of H1N1reported among travelers (April 1-June 1)
 - 31 Confirmed cases
 - 7 Probable cases
 - 74 Suspect cases



Division of Global Migration and Quarantine Novel Influenza A (H1N1) - 02 JUN 2009 School Dismissal, United States, 4/29 – 6/01, 2009



- 17 schools closed due to H1N1 in 3 states today: FL, MA, and NY
- The closures impacted 9,662 students and 773 teachers
- 13 schools reopened in MA, NY, and WA affecting ~5310 students and ~460 teachers





Communications Summary Novel Influenza A (H1N1) – 02 JUN 2009



Channel Traffic (From Friday to Monday)

- Web Page Views: 633,154 to 261,136 (-59%)
- Public Inquiries: 317 to 96 (-70%)
- News Stories: Print/Internet:106 to 64 (-40%)
- Twitter: "Swine Flu" 31.9/min. to 3.0/min, "H1N1" 4.1/min. to 5.5 min.

<u>Themes</u>

 No national television stories were found; no stories found in about 1/3 of top 25 markets; TV news is dominated by local events.

Emerging Themes

- Face masks for TSA? Amendment to TSA Authorization Bill being considered in Congress.
- Models' Projections for Flu Miss Mark by Wide Margin; computer models estimated the number of probable flu cases by this time at about 2500; CDC estimates there are more than 100,000.
- Treasury Secretary Geithner flies in a military aircraft to China China quarantining passengers sitting close to suspected H1N1 passengers on commercial flights.